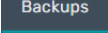
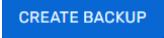
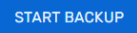


How to create, and manage a Server Backup

Creating a server backup is a 3 step process, From there you can choose through a list of options to manage your server backups

Creating a backup

1. Navigate to the backups tab 
2. Click the button: 
3. Name your backup and click: 

Managing backups

To manage your backups click "..." on your desired backup

Midnight Hosting Service

Q

Console

File Manager

Databases

Schedules

Users

Backups

Network

Startup

Settings

Midnight Backup 1182.55 MB

about 2 hours ago

...

sha1:051f3fc39617292d91a3e442e769d66f76d47d21

CREATED

Midnight Backup 2182.55 MB

30 minutes ago

...

sha1:288a10a4c47409376ac97a71661cc5abbcb8139b

CREATED

2 of 2 backups have been created for this server.

Pterodactyl® © 2015 - 2022

 Download

 Restore

 Lock

 Delete

Download: Downloads your selected backup in a tar.gz file

Restore: Restores your backup to your server (Destructive)

Lock/Unlock: Prevents accidental deletion

Delete: Deletes the selected backup

Revision #1

Created 2 June 2022 20:20:35 by Chronic

Updated 2 June 2022 22:19:53 by Chronic